Clark Hall Materials Facility **Safety Orientation**

For rooms D21, D19, D15, D10, & D22 Clark Hall



Darrah Dare dj378@cornell.edu 607-255-8549



Steve Kriske kriske@cornell.edu 607-255-2367



John Wright jgw92@cornell.edu 607-254-3275

Facility Manager: Jon Shu



ornell Center for Materials Research


Cornell University Ithaca NY http://www.ccmr.cornell.edu





Acknowledging the Facility

Please remember to properly acknowledge use of the CCMR Facilities in your presentations, publications, and conference proceedings







Shared Facility Safety

- The Clark Hall Materials Facility is a shared facility.
- You are responsible for your own safety and the safety of those around you.
- Protect yourself: Pay attention to notices and warning signs posted in the facility. Access restrictions, hazards, warnings, and emergency contacts are posted on HASP door signs.
- Be conscientious: Don't take a chance of putting yourself, other facility users, facility staff, or custodians at risk.
- Do not introduce new hazards or hazardous materials without approval from facility staff.





Shared Facility Safety: Sample and Waste Management

- All materials and containers must be labeled with the contents, NetID/email, and the date. CCMR provides selfadhesive labels.
- You must get facility staff approval for any activity that may generate hazardous waste.
- All samples must be removed from the facility after use/analysis. Do not leave samples in this facility.





Facility Guidelines

- Do not prop open doors.
- Do not eat or drink in the facility.
- Closed-toed non-mesh shoes are required at all times.
- Long pants and sleeves are required when handling chemicals or cryogens (lab coats are available in D21H).
- Long hair must be tied back to avoid getting caught in moving parts.
- Phones, laptops, etc. must not distract from safe facility use.
- Headphones may be used provided cords are managed and you can still hear what is going on around you.
- · Leave areas at least as clean as you found them.





Equipment Use

- Equipment training will be done by facility staff.
- Users are prohibited from using equipment for which they have not been trained.
- Use of equipment which has been enabled under someone else's FOM account is strictly prohibited in all CCMR facilities
- Each tool has Standard Operating Procedures (SOP)
 posted at the tool and/or CCMR website describing proper
 use and any necessary safety precautions.





Shared Facility Hazards (pg.1)

All users working in the following areas must be trained and aware of hazards which could potentially impact users in the vicinity. Obey posted signage.

Chemical Area & fume hood (D21E)

- Fume hood safety training (CULearn #3355-FumeHood) is required to work in the fume hood.
- Be aware of hazards and warnings posted on the HASP door signs.
- Safety glasses with side shields are required at all times.
- All containers must be labeled with the contents, NetID/email, and date.
- Safety Data Sheets are required to handle hazardous materials.
- Any activity that may generate hazardous waste requires approval from facility staff.
- There is a shared hazardous waste bottle for non-halogenated organic solvents in the hood. All waste must be documented on the log sheet for the hazardous waste container.
- Do not leave samples in this facility. Take your samples with you when you leave.





Shared Facility Hazards (pg.2)

All users working in the following areas must be trained and aware of hazards which could potentially impact users in the vicinity. Obey posted signage.

High Magnetic Fields (D19, D22):

- Magnetic Field Safety (#5035-magnetic) training is require to work with equipment in these areas.
- The PPMS systems in D21 and D22 and the MPMS in D19 each contain powerful electromagnets.
- Areas are marked with tape indicating the threshold of a 5 Gauss (5 Oersted) field when the magnet is being operated at full power. (Note MPMS 5 Gauss "line" is within instrument cabinet.) Users with pacemakers or magnetic surgical implants must stay outside of this area.





Shared Facility Hazards (pg.3)

All users working in the following areas must be trained and aware of hazards which could potentially impact users in the vicinity. Obey posted signage.

Cryogenic Hazards (D21E, D22, D10):

- Training in Handling Cryogens (#3055-cryogensfty) is required to work with certain equipment in these areas.
- · Wear safety glasses whenever open cryogens are in use in the room.
- Do not touch any surface of a dewar, transfer line, or probe under cooling without cryogen gloves.
- If you notice a liquid or gas leak (or anything else unusual), notify the cryogen user and/or facility staff immediately.



CCMR :: Cornell Center for Materials Research



Waste Disposal (pg.1)

All waste generated in the facility must be disposed of according to EH&S regulations as outlined in EH&S Chemical Waste Disposal training. If you are unsure how to safely dispose of something, *please ask facility staff*. Don't take a chance of putting yourself, facility users, facility staff, or custodians at risk.

Hazardous Waste

- Any activity that may generate hazardous waste must be planned and approved in advance by facility staff.
- Hazardous waste must be collected in the room where it is generated.
- CCMR provides hazardous waste containers bearing an EH&S hazardous waste label.
- Hazardous waste containers must be stored in secondary containment.
- The solvent waste container in the hood has a log sheet. Chemicals and quantities must be added to the log sheet for the container.
- If you need to dispose of a chemical that does not already appear on the container's hazardous waste label, you must consult with facility staff to determine how your waste should be segregated.





CCMR :: Cornell Center for Materials Research



Waste Disposal (pg.2)

All waste generated in the facility should be disposed of according to EH&S regulations as outlined in EH&S Chemical Waste Disposal training. If you are unsure of how to safely dispose of something, *please ask facility staff*. Don't take a chance of putting yourself, facility users, facility staff, or custodians at risk.

- Lab Glass Microscope slides, old or broken glassware, silicon wafers, etc., which are not contaminated with hazardous materials should be disposed of in the glass disposal containers in D21 (outside the office) and D21E.
- Sharps Used blades and other sharp objects (including small items listed above) go in the white sharps containers located around the lab.
- Pipette tips Ensure pipette tips are empty, then dispose of them in the green bin in the hood.
- Syringes/needles Consult with facility staff if you plan to use these as they have special storage/disposal guidelines.
- Recyclables Paper, cardboard, clean and empty drink containers, etc., should be left in the small blue recycling bins or the large blue box in D21.
- Trash Anything not fitting the above categories should go in the small trash bins or the large trash can in D21.



CCMR :: Cornell Center for Materials Research



Materials Facility Emergency Contact Info

In case of emergency, dial 911 from a campus phone, or 255-1111 from your mobile phone, to reach Cornell Dispatch.

For urgent but non-emergency equipment issues, call the appropriate staff member using the number posted on the HASP signs on the doors. If you have questions regarding proper procedures, safety regulations, or other concerns, please contact one of the Facility Staff:

- Steve Kriske: kriske@cornell.edu, D21F Clark Hall
- John Wright: jgw92@cornell.edu, D21 Clark Hall
- Darrah Dare: dj378@cornell.edu, D21A Clark Hall
- Jon Shu, CCMR Associate Director: jbs24@cornell.edu, 633 Clark Hall

The following contacts may also be of assistance:

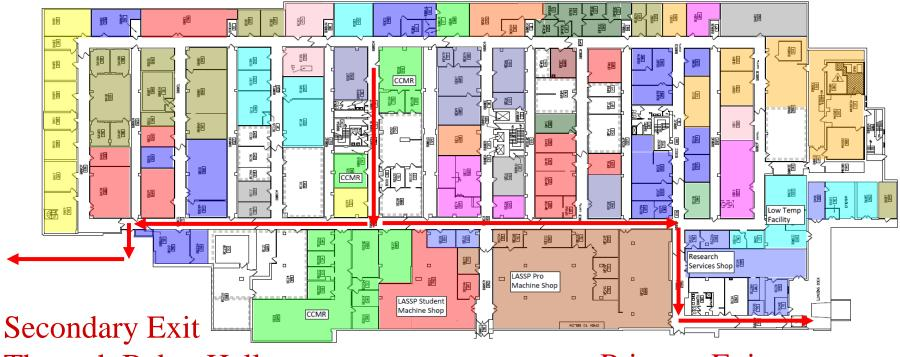
- John Sinnott, CCMR Safety Representative: jps39@cornell.edu, 624 Clark Hall
- Keane Leitch, PSC Safety Manager: kjl44@cornell.edu, 121 Baker Lab
- Todd Pfeiffer, PSC Facilities Director: tap66@cornell.edu, 105 Weill Hall





Emergency Exits

In case of an emergency, follow the exit signs to the loading dock (primary exit), or into Baker to the exit at the end of the hallway (secondary exit).



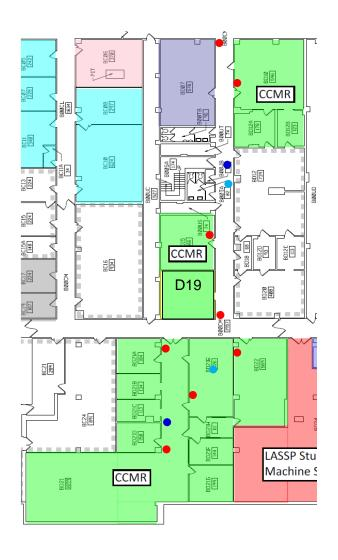
Through Baker Hall

Primary Exit to Loading Dock





Emergency Facilities



Protect yourself: know where emergency facilities are located before you need them:

- Fire Extinguisher
- Safety Shower
- Eyewash





Shared Facility Access

All users must understand the information presented in this facility orientation and show proof of the following safety trainings, available through CULearn, in order to gain access to the facility:

- EH&S Laboratory Safety (#2555-laboratory)
- EH&S Chemical Waste Disposal (#2716-chemwaste)
- EH&S Fire Safety (#5330-firesafety)

See http://culearn.cornell.edu/ for information on how to obtain training or verify your CULearn records.





CCMR Facility Access form

- Please go to the link below to download the PDF form which you can provide to the appropriate facility staff.
 - http://www.ccmr.cornell.edu/ccmraccessform/
- Please remember to properly acknowledge use of the CCMR Facilities in your presentations, publications, and conference proceedings

